

# **KING COUNTY**

# Signature Report

May 3, 2010

Motion 13214

	Proposed No. 2010-0267.1 Sponsors Hague
1	A MOTION accepting the executive's report on the
2	department of development and environmental services,
3	and requesting an additional report regarding the
4	department.
5	WHEREAS, the 2010 Budget Ordinance, Ordinance 16717, as amended by
6	Ordinance 16761, contains in Section 84 a Proviso P1 that reads, "Of this appropriation
7	[to the department of development and environmental services ("DDES")], \$1,500,000 in
8	expenditures and fifteen full-time equivalent positions ["FTEs"] from the land use,
9	building or fire marshal divisions shall not be expended or encumbered after June 1,
10	2010, unless a permit fee increase for the department of development and environmental
11	services is enacted by ordinance before that date" ("the DDES budget proviso"), and
12	WHEREAS, in response to the DDES budget proviso the executive has provided
13	a report and transmittal letter, which are Attachments A and B to this motion, that do not
14	propose a fee increase for DDES services in order to make those services self-sustaining,
15	but instead proposes several alternative strategies, including the following, as described
16	by the executive in the executive's transmittal letter:
17	1. To keep DDES's hourly rate at the current level in the near term;
18	2. To begin work now to develop a proposal for increased use of fixed fees
19	beginning in 2011;

1200 King County Courthouse 516 Third Avenue Seattle, WA 98104

<ul> <li>development services, and land stewardship in the rural area;</li> <li>4. To partner with cities to address permitting in the remaining urban</li> <li>unincorporated areas; and</li> <li>5. To accept the reductions contemplated in the budget ordinance proviso, w</li> <li>the understanding that two of the 15 FTEs would remain because they would be worf</li> <li>on grant-funded activities through the end of 2010, and</li> <li>WHEREAS, the executive has subsequently informed the council that in lieu</li> </ul>	ing of ve
<ul> <li>unincorporated areas; and</li> <li>5. To accept the reductions contemplated in the budget ordinance proviso, w</li> <li>the understanding that two of the 15 FTEs would remain because they would be wor</li> <li>on grant-funded activities through the end of 2010, and</li> <li>WHEREAS, the executive has subsequently informed the council that in lieu</li> </ul>	ing of ve
<ul> <li>5. To accept the reductions contemplated in the budget ordinance proviso, w</li> <li>the understanding that two of the 15 FTEs would remain because they would be work</li> <li>on grant-funded activities through the end of 2010, and</li> <li>WHEREAS, the executive has subsequently informed the council that in lieu</li> </ul>	ing of ve
<ul> <li>the understanding that two of the 15 FTEs would remain because they would be work</li> <li>on grant-funded activities through the end of 2010, and</li> <li>WHEREAS, the executive has subsequently informed the council that in lieu</li> </ul>	ing of ve
<ul> <li>on grant-funded activities through the end of 2010, and</li> <li>WHEREAS, the executive has subsequently informed the council that in lieu</li> </ul>	of ve
WHEREAS, the executive has subsequently informed the council that in lieu	ve
	ve
retaining two of the 15 FTEs that are subject to the DDES budget proviso, the execut	m-
29 will be requesting, by proposing new legislation, funding and approval of two new te	
30 limited temporary ("TLT") positions to work on the "grant-funded activities" referred	to
in the executive's transmittal letter, and	
32 WHEREAS, the council applauds the executive's efforts to enlist the services	of
fellows from the Evans School of Public Affairs at the University of Washington to t	ain
34 DDES employees in management and customer service;	
NOW, THEREFORE, BE IT MOVED by the Council of King County:	
A. The council accepts the executive's report and transmittal letter that are	
37 Attachments A and B to this motion. This acceptance is not intended to affect the DI	ES
38 budget proviso.	
B. The council hereby asks the executive to provide to the council, no later th	ın
40 August 31, 2010, a report containing the following:	
41 1. A detailed plan "to create a unit within DDES focused exclusively on rura	
42 land use and building services" that is "properly sized, responsive to specific issues in	the

rural area, and appropriately staffed to provide efficient and high quality customer service
to the rural area," as described in the executive's transmittal letter;
2. A list of the key outcomes expected to flow from the training to be conducted
by the Evans School fellows and the appropriate performance measures; and
3. The proposed new DDES rate structure that is referred to in the executive's

48 transmittal letter.

- 49 C. The report requested by this motion should be filed in the form of a paper
- 50 original and an electronic copy with the clerk of the council, who shall retain the original

- and provide an electronic copy to all councilmembers, to the council's chief of staff and
- 52 to lead staff of the council's committee of the whole or its successor.

53

Motion 13214 was introduced on 4/26/2010 and passed by the Metropolitan King County Council on 5/3/2010, by the following vote:

Yes: 9 - Ms. Drago, Mr. Phillips, Mr. von Reichbauer, Mr. Gossett, Ms. Hague, Ms. Patterson, Ms. Lambert, Mr. Ferguson and Mr. Dunn No: 0 Excused: 0

> KING COUNTY COUNCIL KING COUNTY, WASHINGTON

Robert W. Ferguson, Chair

ATTEST:

Anne Noris, Clerk of the Council

Attachments: A. Response to Previous Council Questions Regarding the Department of Development and Environmental Services, B. Transmittal Letter Dated April 14, 2010

2010-0267 Attachment A 13214

1

## **Response to Previous Council Questions Regarding the Department of Development and Environmental Services**

On February 2, 2010, at the Budget and Fiscal Management Committee meeting, council staff presented an amendment to the 2010 budget ordinance for the Department of Development and Environmental Services. At that time, council members asked a number of questions related to the department. This document is provided to answer those questions and provide context and background about the department.

### **Current DDES Operations**

#### **DDES Responsibilities**

The department's annual responsibilities include permitting, code enforcement and updating the King County Comprehensive Plan and building and land use codes. Annually, DDES investigates nearly 2,000 new code enforcement complaints each year. The department processes 5,000 to 7,000 permit per year, including:

- single-family home new construction and remodels,
- large custom homes
- subdivisions
- commercial developments, and
- small clearing and grading projects to large surface mines

Permit activity is highly volatile and dependent on the local economic climate, especially the health of the local construction industry. Due to a dire economy and a stagnant local construction sector, DDES processed 4,166 permits in 2009. Local economists suggest an uptick in the local construction sector in 2010, but to date the department has not seen a significant difference in permitting volume compared to 2009.

### **Permitting Process and Subprocesses**

DDES produces permits for building (including fire-related), land use and code enforcement. Currently, there are about 120 different permit types, each of which requires a different process. The permitting processes are made up of a number of steps including application intake, application reviews, assuring conformance with adopted regulations and policies, inspection, quality assurance, and financial guarantee for performance and maintenance. Often the process involve steps taken by another county agency including Water Land Resources Division (WLRD), Road Services Division, Public Health Department, and Real Estate Services.

For example:

- Public Health reviews permits for drain field, sewer, and well placement;
- WLRD reviews for storm water adjustment process;
- Road Services Division reviews for potential variances; and
- The Department of Executive Services' Real Estate Services deals with archeological and historic preservation issues.

However, the customer primarily deals with DDES staff.

Appendix A describes the workflow and tasks required for the single-family dwelling permit process. Other types of permit require a different set of processes and reviews. Pre-application meetings are encouraged, and required for some permit types, to assist customers in properly submitting required documents and plans. Still, the department could do a better job of communicating its processes and steps in advance of application.

## **DDES Customers**

The customers of DDES consist of permit applicants: typically residents of unincorporated King County, land developers, and builders. First and foremost, the department is responsible for implementation and enforcement of adopted land use and development policies. In accordance, the department is also responsible for timely and reasonable permit decisions for permit applicants.

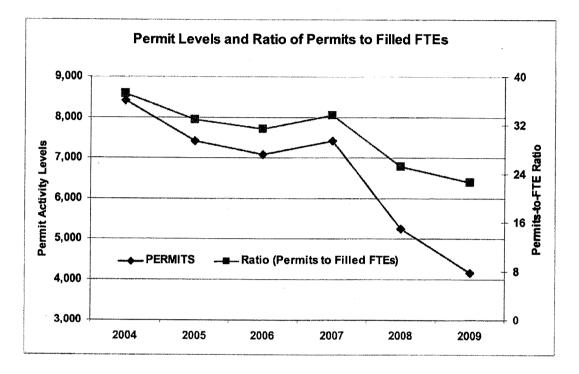
Currently, the majority of DDES customers are one-time permit applicants. Due to the economy and further annexations, DDES' customer base will comprise less of large subdivision developers. The DDES focus for the future will be on single-family remodel permit applicants, followed by grading and boundary land adjustment permit applicants.

However, DDES continues to work with land developers. The needs and wants of these customers sometimes differs depending on the health of the economy. During healthy economic times, the developer prefers fast and predictable service, with less emphasis on cost. In economic downturns, the emphasis on timeliness is lessened with a relatively increased need for cost-conserving customer service.

## Permits and FTE Workload

Average annual permit levels have decreased dramatically since 2004, with a drop in average number of annual permits from 8,420 permits in 2004 to 4,166 permits in 2009. The graph below describes the downward trend of aggregate permits and the ratio of annual average permits to filled FTEs, irrespective of permit type. The complexity of

review differs by the type of permit. The ratio of permit applications to FTEs filled has decreased over time, from 37 permits per FTE in 2004 to 23 in 2009. However, the mix of permit applications has changed over time and different permit types require longer to process than others.



Graph I: Filled FTEs, Permit Volume, and Ratio of Employees to Permits

## **DDES Financial Health**

#### **Financial Crisis**

DDES is intended to be a fee-for-service, self-sustaining enterprise fund. Unlike other jurisdictions, such as Pierce County, Snohomish County, and many cities, King County does not subsidize permit review activity through its General Fund. Appendix B displays permit fees of other local jurisdictions. King County does provide General Fund support for code enforcement (11 FTEs) and a rural services initiative (1.5 FTEs).

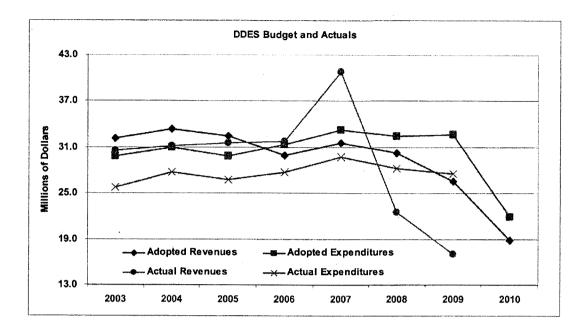
Within the enterprise fund, in its undesignated fund balance, DDES sets aside certain reserve amounts for the replacement of technology, for waivers and unanticipated costs,

and to provide resources to stabilize the department's budget in times of decreasing or fluctuating revenues. There is a court-recommended target fund balance of 12.5-percent of the fund's total appropriated expenditures.

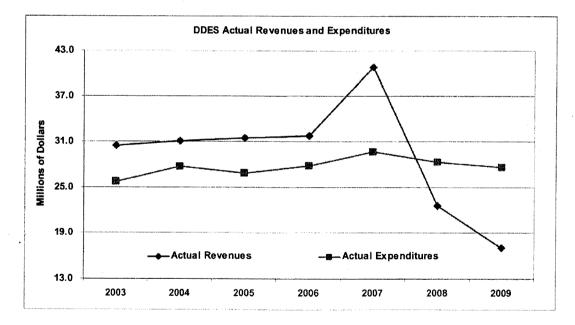
The financial health of the enterprise fund depends on a reasonably accurate forecast of permit activity, relative adjustment of staffing levels based on those forecasts, and fees that fully cover the cost of permit review. However, permit activity is difficult to forecast accurately. Consequently, with respect to the current economic downturn, staffing levels did not decrease as quickly as revenues did.

By most measures, the current financial health of the DDES fund is extremely challenged. The current hourly fee of \$140 was set in 2004. The revenue generated by the 2005 to 2007 permit activity and \$140 hourly fee allowed DDES to build fund balance. In fact, in 2007 revenues increased 28 percent over 2006, and following meager year-over-year increases of one to two percent since 2004. However, the recent and devastating drop in the local construction sector and in DDES' permit activity caused revenues to plummet by 45 percent, year over year, in 2008 and an additional 24 percent in 2009. The following two graphs show expenditures and revenues over time. The department's hourly rate has not covered the hourly cost of permit review since 2007. The DDES 2010 adopted financial plan currently estimates a 2010 target fund balance deficit of \$1.9 million, as indicated in the 2010 financial plan (Appendix D), assuming no change in the 2010 fee structure. This shortfall to target fund balance grows to nearly \$3.8 million by the end of 2011 under the current fee structure and employing current processes.

## Graph II: DDES Budgeted and Actual Revenues and Expenses—2003 to 2010



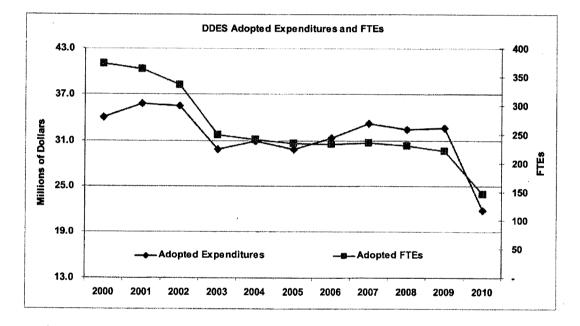
Graph III: DDES Actual Revenues and Expenses—2003 to 2009



**Response to Revenue Reductions** 

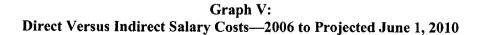
In response to these dramatic and unpredictable revenue decreases, the department has made substantial cuts to expenditures. DDES has eliminated 90 FTEs since 2007, including 50.5 FTEs in March and 25 FTEs in December of the past year, from 237.5 total FTEs in 2007. The 2010 adopted budget cut expenditures by one-third over 2009, to \$21.9 million. See graph below.

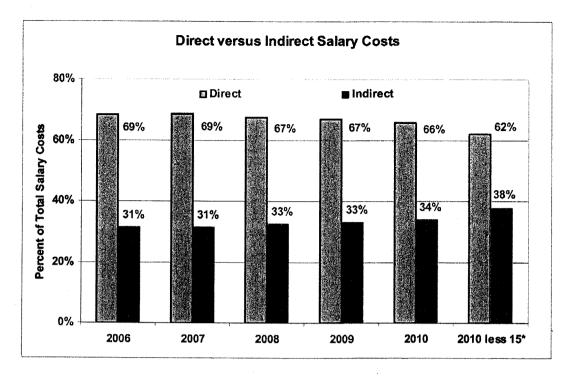
At the beginning of 2010, the department's authorized staffing totaled 147.5 FTEs. By not seeking an increase to the hourly rate at this time, staffing will be further reduced on May 31 to 134.5 FTEs.



Graph IV: Adopted Expenditures and FTEs—2000 to January 1, 2010

These FTE cuts consisted of both direct and indirect staff, although direct staffing has decreased as a percent of total salary costs from 69 percent in 2007 to 66 percent in 2010. The additional cut of 13 direct DDES staff (May 31, 2010) would drop the portion of direct staffing costs to about 62 percent. See graph below.



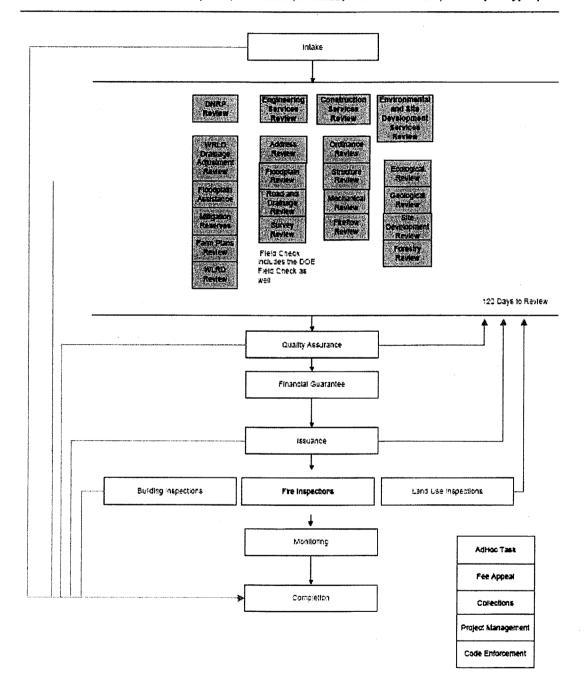


In coordination with the cuts in expenditures and FTEs in 2009, DDES has restructured its organization for 2010. Several work units within the department have been combined, so now there are two primary divisions—building services and land use services—under the supervision of the director. Appendix D to this document provides organizational charts that can be used to compare the former to the present staffing arrangements.

## Appendix

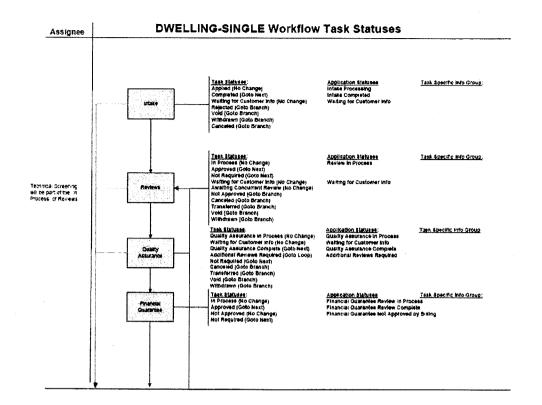
- A. Workflow: Residential Building Permit
- B. Permit Fee Analysis for Other Jurisdictions
- C. DDES Financial Plan
- D. DDES Organizational Charts-2009 and Current

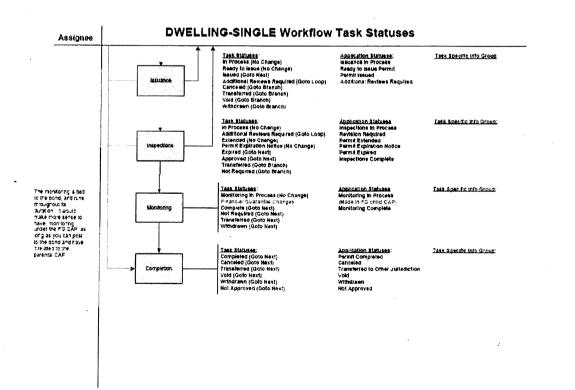
Appendix A: Workflow-Residential Building Permit



Workflow - DWELLING-SINGLE, ADU, MODULAR, MOBILE, ADDIMPRV- RESI, BASIC (Subtypes)

**Residential Building Permit (CAP Type)** 





## Appendix B: Permit Fee Analysis for Other Jurisdictions

The 2008 Fee Study reviewed by the Permit Technical Advisory Committee included a survey of the building departments from peer jurisdictions. The jurisdictions included in the survey were the counties of Kitsap, Pierce and Snohomish, and the cities of Bellevue, Redmond and Seattle. The survey asked questions on:

• Financial support of the building department – general fund or enterprise/fee-forservice

• The current fee structure of the building department.

### Survey results are summarized below:

• All jurisdictions used a variety of fees – building permit fees are based on the valuation table.

Fee Comparisons								
Jurisdiction	Valuation Fees as a % of ICC Fee		Hourly Rate	Does the building dept. receive a significant				
	Plan Review	Inspection	<b>\$/hour</b>	subsidy?				
King County	82.5	82.5	140	No				
Seattle	100	100	150 - 250	No				
Snohomish	85	100	60 - 80	Yes				
County	commercial							
	65 -							
	residential							
Bellevue	65	100	112 - 135	Yes				

• Other fees were fixed, base fee + hourly thereafter, and hourly

Jurisdictions receiving little-to-no General Fund support:

- King County is an enterprise/fee-for-service organization. (The only exceptions are code enforcement and a rural services initiative that funds three positions.) The hourly rate is \$140 per hour for all professional staff and the fee is capped by the project-managed estimate/budget.
- The City of Seattle's operations section receives a small amount from the general fund for code development, and for long-range planning and growth management. The City of Seattle's rate on land use permits is \$250 per hour for the planner (this rate covers all others working on the permit). For other permit types, having hourly fees, the rate is \$150 per hour.

Jurisdictions receiving General Fund support:

- Kitsap and Snohomish Counties, and the City of Bellevue are special revenue funds. All of them receive general funding or subsidies from other funding sources.
  - 1. Kitsap County bills at different rates for different sections with the amounts varying from \$78-\$82 per hour.

- 2. Snohomish County has some hourly fees and these fees are billed at \$60 or \$80 per hour.
- 3. The City of Bellevue bills separately for each discipline from \$112 \$135 per hour. They do not differentiate between reviewers and inspectors in the same group.
- The City of Redmond also receives general funding with the city council determining the recovery rate. The City of Redmond has some hourly fees for work performed after permit issuance such as revisions and it charges \$146.94 per hour with a two-hour minimum. Inspections outside of normal hours are \$167.63 per hour.

11

• Pierce County receives general funding. Pierce County has no hourly fees.

# **Appendix C: DDES Financial Plan**

#### Appendix C: Financial Plan

 
 2008
 Actual <sup>1</sup>
 2009
 Adopted
 2009
 Actuals<sup>7</sup>
 2010
 Adopted<sup>3</sup>
 2010
 Estimated<sup>3</sup>
 2011
 Projected<sup>3</sup>
 2012
 Projected<sup>3</sup>

 25,369,035
 \$
 20,632,416
 \$
 19,640,429
 \$
 10,214,559
 \$
 6,462,199
 \$
 3,315,290
 Beginning Fund Balance 3.315.290 Revenues Permit Fee Revenue 17,895,424 22,073,174 14,522,690 15,877,639 14,813,144 15,850,064 16,959,569 Other Revenue 1.246.237 973,566 1,110,710 857,162 857,162 891,448 927,106 Investment Interest 732,980 971,187 695 660 300.000 300,000 300,000 300,000 Operating Contingency 970,608 GF Transfers 2,467,405 1.889,462 1 889 462 1,784,872 1,784,872 1,606,385 1,445,746 Total Revenues 22,580,253 26,639,790 18,218,522 18,819,673 17,755,178 18,647,897 19,632,421 Expenditures Salaries and Benefits (22,482,316) (24,652,692) (19,585,017) (15,929,743) (15,929,743) (17.044.825) (18,237,963) Supplies and Contracts (1.075.067) (1,936,685) (1,182,963) (1,091,187) (1,091,187) (1,091,187) (1,091,187) Intragovernmental Services (4,424,202) (4,034,654) (3.947.224) (3 345 908) (3,688,864) (3 345 908) (3.513.203) Capital and Other (327.275) (1,077,820) (2,929,188) (1,331,022) (1,331,022) (981.022) (451,022) Operating Contingency (975,000) Reorganization Salary Savings (196,125) (196 125) May 31st 2010 FTE reduction 750,750 803,303 859.534 Energy Grant-funded Work<sup>1</sup> (400,000) mbrance Carryover Encu Total Expenditures (28,308,859) (32,676,851) (27,644,392) (21,893,985 (22,609,502) (21,543,235) (21,826,935) Estimated Underexpenditures Other Fund Transactions 37,789 35,697 35.697 32,128 28,915 Total Other Fund Transations Ending Fund Balance 19,640,429 14,633,144 10,214,559 7.175,944 6,462,199 3,315,290 367.124 Reserves & Designations Reserve for Staff Reduction (456 272) (900.000) (900,000) (900,000) (900,000) (400,000) (400,000) Reserve for Revenue Shortfall (1,626,200) (1,800,000) (1 800 000 (1.800.000) (2,000,000) (2,000,000) Reserve for Technology Replacements (1,914,595) (2,000,000) (2,000,000) (2,000,000) (2,000,000) (1.000.000) (1.000.000) Reserve for Waivers & Unanticipated Costs (1.083.338) (1.200.000) (1,200,000) (1,000,000) (1,000,000) (1,000,000) (1,000,000 Reserve for Fee Stabilization (4,300,000) (5,000,000) (2,500,000 Total Reserves & Designations (9.380 405) (10,900,000) (6,600,000 (5,700,000) (5,700,000 (4,400,000) (4,400,000) Ending Undesignated Fund Balance \$ 10,260,024 3,733,144 3.614.559 1.475.944 \$ 762,199 \$ (1,084,710) (4,032,876 Target Fund Balance \$ 3.538,608 \$ 4,084,606 \$ 3,455,549 \$ 2.736,748 \$ 2,692,904 \$ 2,728.367 \$ 2.826.188

Department of Development and Environmental Services

	2010 Adopted	2010 Revised	2011	2012
Deficit to target fund balance	\$ 1,260,804	\$ 1,930,705	\$ 3,813,077	\$ 6,859,064
Delta of Revenues to Expenditures	(3,074,312)	(3,788,057)	(3,179,038)	(2,977,080)

#### Financial Plan Notes:

This financial plan assumes the Burien annexation but no other anticipated annexations.

2008 Actuals are from the 2008 CAFR or 14th Month ARMS/IBIS

<sup>2</sup> 2009 Estimated is based on 4th quarter 2009 financial results s/l projected to 12/31/2009

<sup>3</sup>2010, 2011 & 2012 Projected based on: 2010 Permit Fees based on hourly fee of \$140/hr; 0% fee increase of fixed fees; and removal of contingency

F

2010 Adopted Permit Fees based on 9% increase. 2010 Estimated Permit Fees based on 2% increase.

2011 Permit Fees and Other Revenues based on 7% increase of Estimated; GF transfer to decrease by 10%,

2012 Permit Fees and Other Revenues based on 7% increase of Estimated; GF transfer to decrease by 10%

2010 Expenditures reflect reductions of 25 FTEs, 10 percent salary reductions, and removal of contingency 2011 Expenditures reflect a 7% increase in salaries and benefits.

Intragovernmental increase of 5% , decrease support to PI by \$350,000

2012 Expenditures reflect a 7% increase in salaries and benefits.

Intragovernmental increase of 5%, decrease support to PI by \$530,000

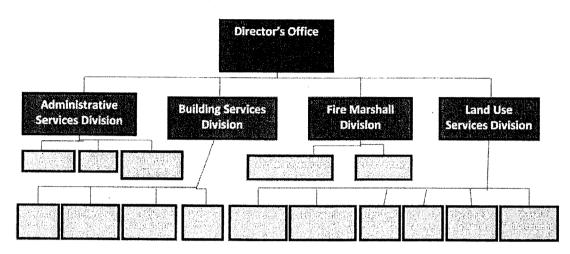
\* Target fund balance is based on 1/8 of total appropriated expenditures

<sup>5</sup> 2009 Reserves and Designations adjusted to cover reduction of revenues throughout the year

2010 Reserves and Desginations adjusted as needed.

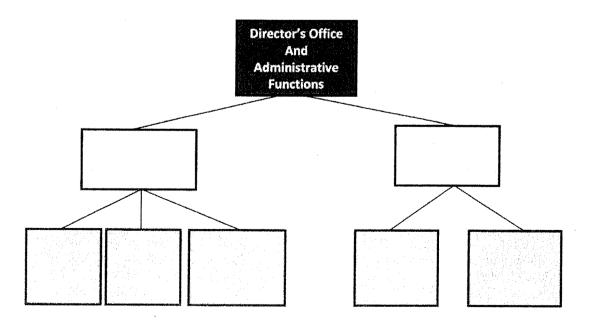
<sup>6</sup> DDES will eliminate 13 FTEs on May 31st 2010 due to not receiving a fee increase. That cost savings is assumed to increase by 7% in 2011 and 2012. <sup>7</sup> The revenues associated with this grant-backed work are included in the 2010 beginning fund balance.

# Appendix D: DDES Organizational Charts-2009 and Current



# **DDES Organization: JANUARY 2009**

# **DDES Organization: April 2010**



April 14, 2010

The Honorable Bob Ferguson Chair, King County Council Room 1200 C O U R T H O U S E

Dear Councilmember Ferguson:

The 2010 Budget Ordinance (Ord. 16717) included the following Department of Development and Environmental Services (DDES) proviso (Section 84, P1) as amended by Ordinance 16761:

Of this appropriation, \$1,500,000 in expenditures and fifteen FTEs from the land use, building or fire marshal divisions shall not be expended or encumbered after ((March)) June 1, 2010, unless a permit fee increase for the department of development and environmental services is enacted by ordinance before that date.

In response to the proviso, I will not be proposing a fee increase at this time, but I am pleased to introduce for your consideration my strategy for developing a sustainable fee structure and reorganization plan for DDES.

In 1999, DDES was directed to function as a self-supporting entity funded in largest part from charges collected for processing building and land use permits. For 2010, DDES' total projected revenue is \$17.8 million. Ninety percent of this amount is forecasted to be derived from charges collected from permit review and inspection. The remaining ten percent of the department's projected revenue comes from the General Fund, to support code enforcement and rural services programs.

With the recent downturn in the economy, fewer customers are submitting building and land use applications to the department. DDES' revenue associated with permit charges has fallen precipitously. Accordingly, the department has responded by downsizing its staff in line with The Honorable Bob Fergusson April 14, 2010 Page 2

the lower volume of permit activity. DDES staffing decreased from nearly 400 FTEs in 2000 to 147.5 FTEs at the beginning of 2010.

The department's permit charges, established by King County Code Title 27, are determined in three ways: 1) *Valuation* charges are typically associated with the structural review and inspection of building permits and are based on the calculated value of the new construction; 2) *Fixed Fee* charges are typically associated with smaller and routine permit activities such as the inspection of fire sprinkler systems; and 3) *Hourly* charges are typically associated with the review and inspection of larger land use permits. The hourly rate is typically applied to DDES activities not otherwise based upon a valuation or fixed fee<sup>1</sup>. The current hourly rate is \$140 per hour. DDES fees established through King County Code Title 27 have not changed since 2004.

I have evaluated the current financial position of the department and considered how its fees can be restructured to provide a sustainable revenue source for the future. Accordingly, instead of requesting a fee increase at this time, I have a three-part proposal:

## 1. <u>Maintain Current Fee Structure and Hourly Rates on Short-term Basis</u>

I do not believe an increase to DDES fees can be justified at this time for several reasons. First, though the economy may be recovering, the region is still amid a devastating downturn. Second, the region's employers and industries need assistance so they can rebound. Third, calculating a new hourly rate for DDES using the current rate model at this time is not consistent with the fundamental issue that the current rate model needs reconsideration. Heavy reliance on an hourly rate structure can create uncertainty for customers and undermine DDES employee efforts to provide responsive customer service. Asking for a higher hourly rate at this time without re-evaluating the hourly rate model would exacerbate these concerns.

As a result, layoff notices were issued to fifteen employees. Several of these employees have found other employment or exercised other options to leave DDES. Without an increase in permit fees, those employees who have not found an alternative by May 31, 2010 will be laid off.

## 2. <u>Shift From Hourly Rates to More Fixed Fees for Many DDES Services</u>

DDES implemented an hourly rate approach in 2004, and over time some unwanted characteristics have developed.

Many of DDES' customers voice concern that they are unable to control expenses on their applications. In addition, they feel it is inappropriate to charge for simple services (such as gaining clarification on a complex code requirement) that other jurisdictions

<sup>&</sup>lt;sup>1</sup> Agricultural land use and other permits are charged one-half the hourly rate, and in some cases only a maximum fee of \$422 is charged.

provide for much less money or without any charge. On the other side of the counter, DDES staff voice frustration about their need to achieve billable hour targets at the expense of providing patient and thorough customer service.

My goal is to establish a new rate structure in DDES based on fixed fees to the greatest extent practicable. Presently, DDES processes approximately 120 different chargeable permit activities. I am recommending that we review each of those activities and make a determination whether a shift from hourly to fixed fees would be appropriate while ensuring that we accomplish cost recovery. My intent is to shift to a greater reliance on fixed-fee permits, which would provide greater predictability and transparency to customers, because the applicant would know the total charges before submitting the permit.

Fortunately, DDES has collected a significant amount of historical data on staff hours spent on each permit type. With this data the department can readily review how long on average it has taken to process a particular type of permit, then evaluate that result in light of new, improved processes and industry standards.

I recognize that average processing times will not apply to especially complex projects or sites, so a rate structure that adequately recovers DDES' actual costs will have to be developed carefully, taking into account historical data. Additionally, there will be some permit types that logically cannot be based on a fixed fee because they can take years to process and have many unpredictable elements. However, I believe the core business can move to fixed fees.

DDES will remain a self-supporting entity under this new fee structure.

## 3. <u>Create a Rural Land Use and Permitting Unit</u>

In the last twenty years King County has seen the incorporation of ten new cities and the annexation of thousands of acres of formerly urban unincorporated areas. These incorporations and annexations have greatly reduced DDES' business. To its credit, DDES consistently reduced staff as its workload decreased. But even still, for some permit types, sixty-percent of the department's workload comes from unincorporated urban areas located within potential annexation areas<sup>2</sup>. The Growth Management Act encourages the annexation (or incorporation) of unincorporated urban areas, and many cities intend to annex these urban areas in the coming years. Thus, DDES' current workload relies heavily upon an urban customer base that is gradually going away.

Over time, the unincorporated rural area will become the primary customer base for building and land use permitting in King County. We need to be proactive about identifying and designing the services that will be provided to a rural service area. My

<sup>&</sup>lt;sup>2</sup> By contrast, about 70-percent of the department's clearing and grading permits come from the rural area.

proposal is to begin now to create a unit within DDES focused exclusively on rural land use and building services. Using the considerable historical data DDES has on rural permits, my goal is to create a rural permitting and land use unit that is properly sized, responsive to specific issues in the rural area, and appropriately staffed to provide efficient and high quality customer service to the rural area.

At the same time, the department will to continue to refine its processes and improve services in the remaining unincorporated urban areas until they become part of cities. To do this effectively, I will be in frequent and close dialogue with the development community, the cities with potential annexation areas, and DDES staff.

I have directed DDES to begin the analysis process to develop a proposed rate structure with increased focus on fixed fees. In developing this rate structure, DDES will collaborate with the Department of Natural Resources and Parks, which is also in the process of developing a new rate model focused on full cost recovery and long-term sustainability. My goal is to implement the new fee structure in 2011, and I have directed DDES to work aggressively on the new model so that the revised financial projections can be folded into the development of the 2011 budget. This model will be transparent to the County Council and the public at large. It will show clearly all the costs related to process each permit type, assumptions made on average time per activity, and costs the department otherwise incurs (e.g. rent, insurance, etc.). In the end, DDES will produce a simplified rate sheet listing permit types and the set prices associated with them.<sup>3</sup>

These changes will be implemented in concert with the department's bedrock need to advance to a heightened level of personal, professional, and reliable service delivery. DDES is on a course to rebalance its resources with its actual workload requirements, reengineering many of its current processes so that they are more efficient, and faster, and to increasingly foster a culture of service excellence and mutual respect with our customers—both external and internal. By making improvements within the department and by working collaboratively cross-departmentally, our customers will experience better service in the future.

Since I am not proposing to raise the hourly rate in 2010, DDES will need to prudently utilize reserves to meet a portion of 2010 expenses. I've directed the Department to identify further reductions in 2010 expenses to minimize use of reserves. Additionally, DDES will evaluate its current levels of reserves to ensure that they are at the most appropriate levels considering the economy and the fund's current situation. I am mindful of the risk to not make a near-term decision that has a long-term financial detriment.

A separate but related issue is that DDES applied for a grant from the federal government to fund programs for energy efficiency and sustainability. The amount awarded was about \$200,000, and DDES was given permission by the federal agency to begin expending grant

<sup>&</sup>lt;sup>3</sup> Again, we presume from the outset that we will need to continue to have an hourly rate for certain kinds of permits.

The Honorable Bob Fergusson April 14, 2010 Page 5

proceeds beginning January 1, 2010. The work plan for this grant includes promoting Built Green buildings, LEED-certified projects, implementing the new State energy code, and partnering with utility providers on the Energy-Star conservation program. The grant funds two FTEs through the end of 2010 to undertake the adopted work plan.

In Summary, my response to the budget proviso established through Ordinance 16717 is:

- To keep DDES' hourly rate at the current level in the near term;
- To begin work now to develop a proposal for increased use of fixed fees beginning in 2011;
- To begin organizing a new unit within DDES to address permitting, development services, and land stewardship in the rural area;
- To partner with cities to address permitting in the remaining urban unincorporated areas;
- To accept the reductions contemplated in the budget ordinance proviso, with the understanding that two of the 15 FTEs would remain because they would be working on grant-funded activities through the end of 2010.

If you have any questions about these matters, please contact John Starbard, Acting Director, Department of Development and Environmental Services, at 206-296-6700, or via e-mail at john.starbard@kingcounty.gov.

Sincerely,

Dow Constantine King County Executive

Enclosures

cc: King County Councilmembers

ATTN: Tom Bristow, Chief of Staff

Anne Noris, Clerk of the Council

John Starbard, Acting Director, Department of Development and Environmental Services

Bob Burns, Interim Director, Department of Natural Resources and Parks Dwight Dively, Director, Office of Management and Budget